

INNOVATING TO IMPROVE LIVES

CERTARA 2022 SUPPLEMENT TO 2021 SUSTAINABILITY REPORT

HEALTH AND SOCIAL IMPACT OR OUR SOFTWARE AND SERVICES



NEW SOFTWARE PRODUCTS RELEASED

\$39.3 M

RESEARCH & DEVELOPMENT SPEND



2085
DRUG PROGRAMS ADVANCED

WITH OUR CLIENTS



150+

SCIENTIFIC POSTERS AND PRESENTATIONS





4000+

SCIENTISTS TRAINED ON OUR SOFTWARE PRODUCTS

Our People and Culture

OUR CULTURAL VALUES

EMPLOYEE NET PROMOTER
SCORE - CONDUCTED EVERY 18
MONTHS, RESULTS EXPECTED
IN AUGUST

324

PARTICIPANTS FOR FITNESS
CHALLENGE

Our goal is to foster open two-way dialogue with employees, and one of the ways we measure this is by conducting employee engagement surveys every 18 months. With an Engagement employee net promoter score ("eNPS") of 44, we are proud to report that in 2021 we were in the top 25 percent of all healthcare, pharmaceutical/biotech and life sciences companies that collect eNPS scores, despite the challenges that the COVID-19 pandemic brought to the world of work. Our Diversity and Inclusion eNPS was at 38, and our Health and Wellbeing eNPS was at 35, both in the mid-range of the sector data. As we continue to respond to the voice of our employees and the feedback that they are providing, our goal is to continuously improve engagement with employees. We will be surveying our employees again in Summer 2023.

FEMALE AND ETHNICALLY DIVERSE STATISTICS: RACIAL DIVERSITY FOR US

GENDER IDENTITY	MANAGERS	DIRECTORS	VP'S AND OFFICERS	TOTAL
FEMALE	21.04%	23.98%	4.73%	49.76%
MALE	14.03%	25.45%	10.77%	50.24%



Unless indicated, all data reflects 2002 through December 31.

Corporate Governance and Compliance

OF EMPLOYEES
TRAINED ON CODE OF
CONDUCT

CERTARA BOARD OF DIRECTORS
YEARS SERVED ON BOARD AS OF JULY 24, 2023

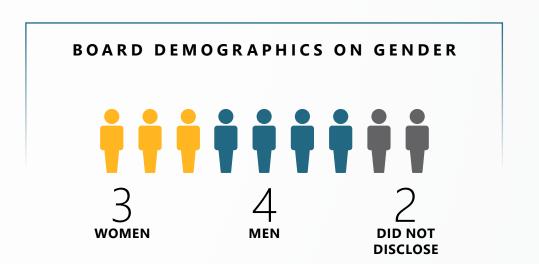
FEEHERY	BROSHY	CASHMAN	COLLINS	CRANE	KILLEFER	MCLEAN	SPAIGHT	WALSH
4+	1+	5+	1+	1+	1+	9+	<1	2+



BOARD DIVERSITY MATRIX AS OF MARCH 15, 2023

BOARD SIZE:

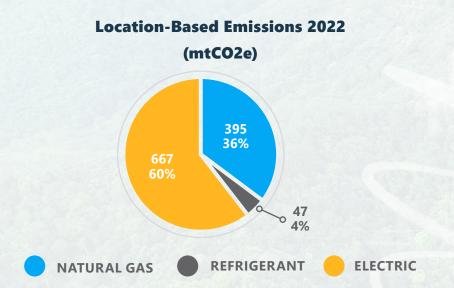
TOTAL NUMBER OF DIRECTORS			9	
GENDER:	FEMALE	MALE	NON-BINARY	DID NOT DISCLOSE
DIRECTORS	3	4		2
DEMOGRAPHIC INFORMATION				
WHITE	3	4	-	-
DID NOT DISCLOSE			2	

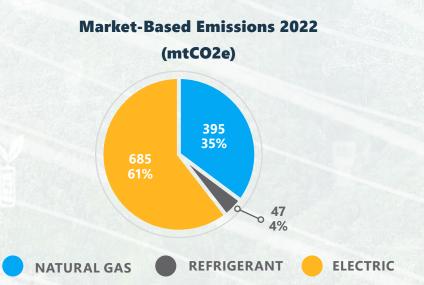


Our Environmental Impact

SCOPE 1 & 2 GREEN HOUSE GAS (GHG) METRICS

Energy we expend directly from physical footprint (HVAC, electricity). We have commenced a project to determine our Scope 3 GHG emissions. Scope 1, 2, 3 will be reported moving forward.





2022 GHG INVENTORY:

Scopes 1 & 2 – completed scope inventory for 2022. We have commenced a project to determine our Scope 3 GHG emissions. Scope 1, 2, 3 will be reported moving forward.

SOURC	E SCOPE	CONSUMPTION	UNITES	LB MTCO2E	MB MTCO2E
NATURAL GA		7,024.16	MMBTU	394.86	394.86
REFRIGERAN	T SCOPE 1	24.38	KG	46.91	46.91
ELECTRI	SCOPE 2	1,860,322.55	KWH	667.41	685.24
ТОТА	SCOPE 1+2			1,109.19	1,127.01

AVERAGE SQUARE FOOT/EMPLOYEE



1118

158

R&D SPEND

The equivalent 2022 amount is \$39.3 (and 12% of 335,644 2022 revenues):

CATEGORY	2021	2022
P&L - R&D	20,379	28,205
CFS - CAP SW DEV	7,759	11,099
TOTAL R&D	28,138	39,304

Awards and Accolades

WORKPLACE DISTINCTIONS:



WORKPLACE DISTINCTIONS:



R&D 100 2022 – Simcyp[™] Secondary Intelligence Software

2022 Edison Award – Simcyp™ COVID-19 Vaccine Model

Top 2% - The eight Certara scientists, who were ranked on the list, were recognized in the fields of toxicology, pharmacology & pharmacy, and neurology & neurosurgery.

